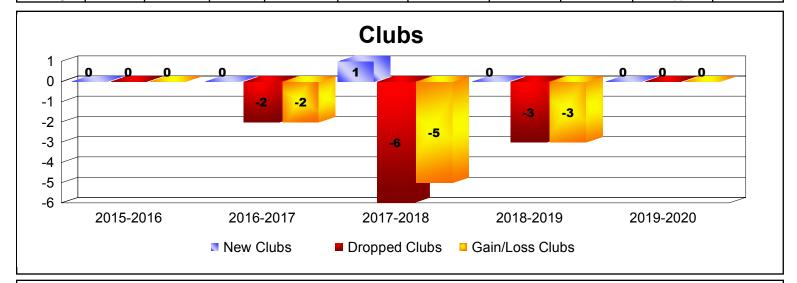
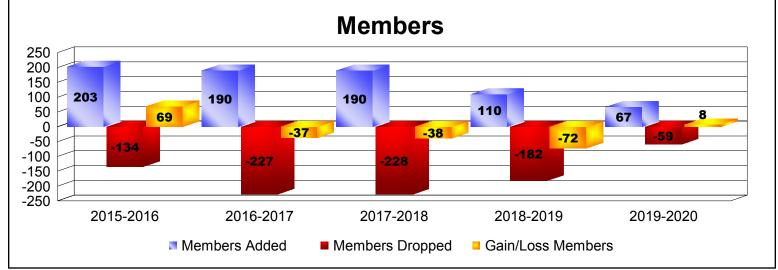
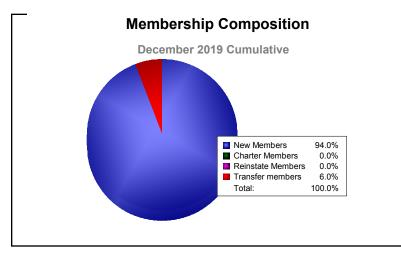
District 332 C

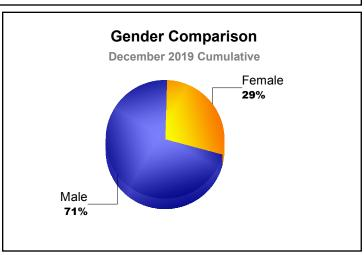
As of December 2019 Cumulative

Year	New Clubs	Dropped Clubs	Gain/ Loss Clubs	New Members	Charter Members	Reinstate Members	Transfer Members	Total Member Added	Total Members Dropped	Gain/ Loss Members
2015-2016	0	0	0	200	0	3	0	203	-134	69
2016-2017	0	-2	-2	151	0	4	35	190	-227	-37
2017-2018	1	-6	-5	125	50	4	11	190	-228	-38
2018-2019	0	-3	-3	92	0	2	16	110	-182	-72
2019-2020	0	0	0	63	0	0	4	67	-59	8
Average	0	-2	-2	126	10	3	13	152	-166	-14









MBR0065 Page 1 of 1 1/6/2020 4:33:23AM